

## **South Somerset District Council**

# Summary of Accounts 2013/14

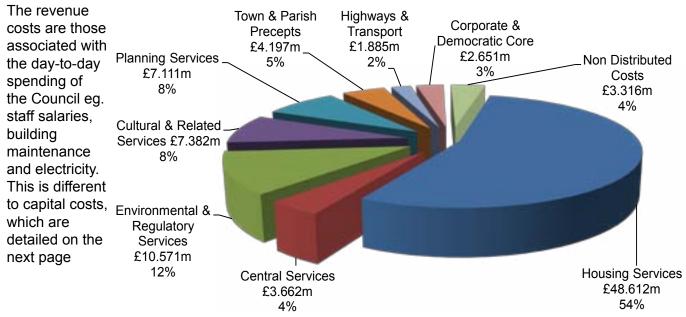
A simplified picture of the Council's 2013/14 Statement of Accounts

We would welcome any comments you have on the Summary of Accounts. Please call the number below or email <u>accountancy@southsomerset.gov.uk</u>

A full copy of the Council's 2013/14 accounts is available on request or from the Council's website - <u>www.southsomerset.gov.uk</u> Please telephone 01935 462462 if you wish to be sent a copy

## Where the money goes:

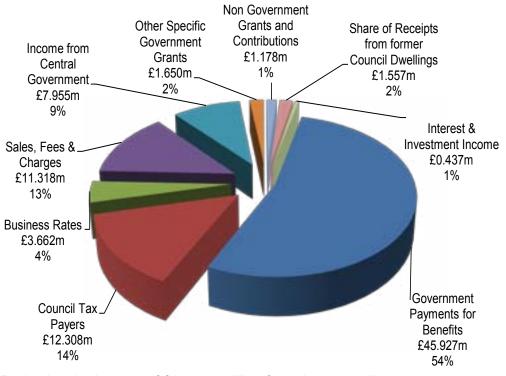
We spent £89.387 million on running services. These costs are included in our revenue account, which shows the costs incurred between 1st April 2013 and 31st March 2014. This is summarised in the pie chart below:



Notes: Corporate & Democratic Core include the costs of the activities of Members in their democratic role and of providing the infrastructure to provide Council services. Non distributed costs includes costs that are unique to a local authority such as accumulated absences, and those costs not directly associated to a particular service eg. pension costs

### Where the money comes from:

The chart below shows where South Somerset District Council obtained its gross income of £85.992 million during 2013/14.



The Government payments for Benefits are ringfenced for Benefit Payments that we make. This leaves £40.065 million available for expenditure on council services.

The rate of Business Rates per property is set by Central Government. SSDC collect this from local businesses. 50% is paid over to Central Government and then redistributed across the country based on the adult population. SSDC retained 40%, 9% is paid to Somerset County Council and 1% is paid to Devon & Somerset Fire & Rescue.

Deducting the income of £85.992 million from the expenditure of £89.237 million leaves a net deficit of £3.245 million.

### Day to day spending

## **Capital Expenditure:**

Capital Expenditure is long term investments made by the council on upgrading and improving assets such as buildings and purchasing vehicles. The following table outlines the capital expenditure incurred during 2013/14:

Туре	Description	2013/14 Actual £'000
Finance & Corporate Services	Information technology systems Council-wide projects	248 169
	Total Finance and Corporate Services	417
Legal & Corporate Services	Payroll & HR system	29
	Total Legal & Corporate Services	29
Economy	Affordable Housing Buildings at Risk	217 6
	Total Economy	223
Communities	Market House, Castle Cary Other communities projects Area Committee projects Market Town Visions Foundry House, Yeovil	323 204 171 21 2
	Total Communities	721
Environment	Disabled Facilities Grants Empty property & HMO grants & home repairs assistance Replacement Streetscene vehicles Other Environement Projects Enhancements to Council buildings New Car Parks Birchfield Sewer Pollution, Yeovil Burial projects Contaminated Land works	487 175 166 142 56 47 43 35 8
	Total Environment	1,159
Health & Well-being	Synthetic Grass Hockey PitchSports grantsOctagon TheatreMulti Use Games AreaCommunity play schemes and Youth FaciltiesGrants for parishes with play areasATV for CountrysidesBirchfield Park Play AreaOther Health & Well-being Projects	612 229 166 119 98 74 23 14 6
	Total Health & Well-being	1,341
	Total Capital spend in 2013/14	3,890
	Note: Explanation of individual projects is available if required	

Capital expenditure was financed from:

	£'000
Capital Receipts	2,340
Capital grants from non government funding partners	1,096
Capital grants from central government	454
Gross Capital spend in 2013/14	3,890

## What are we worth:

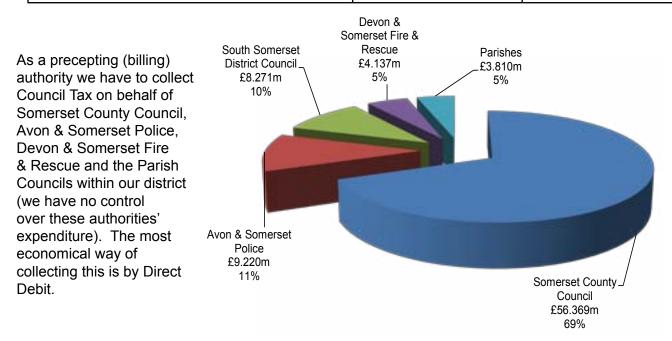
31 March 2014 £'000
58,618
83
42,559
5,354
(7,012)
(61,814)
37,788
31 March 2014
£'000
50,901
48,701
(61,814)
37,788

At the end of the year we draw up a balance sheet that shows how much SSDC's land and buildings are worth, what is owed to others, what others owe us and how much cash we have.

**Usable Reserves** are those that can be applied to fund expenditure or reduce local taxation. **Unusable Reserves** are for technical adjustments for non-current assets, financial instruments. retirement and employee benefits.

## **Council Tax facts and figures:**

Description	2012/13	2013/14
Population of South Somerset	163,160	163,900
Collection of Council Tax in year	97.81%	97.40%
Value of Direct Debits	£63.448m	£64.871m
% Collected by Direct Debit	77.45%	76.73%



#### Statement from Assistant Director, Finance & Corporate Services

The council's Statement of Accounts has been prepared in accordance with the Accounting Code of Practice and has received an unqualified opinion. The figures in this summary were compiled having regard to proper accounting practices

## SSDC's worth